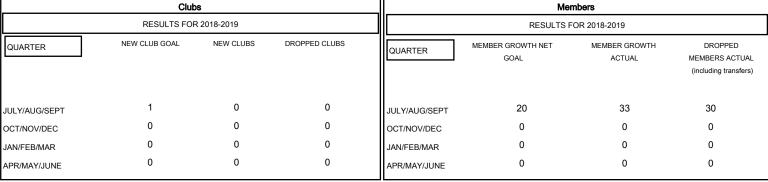



MONTHLY MEMBERSHIP PROGRESS REPORT

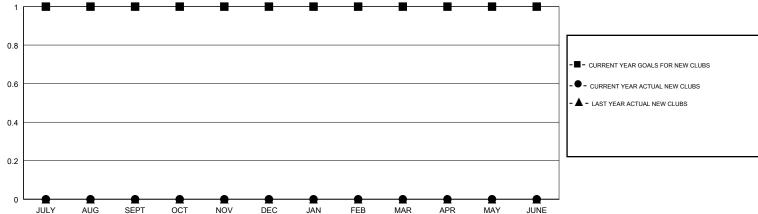
District 10

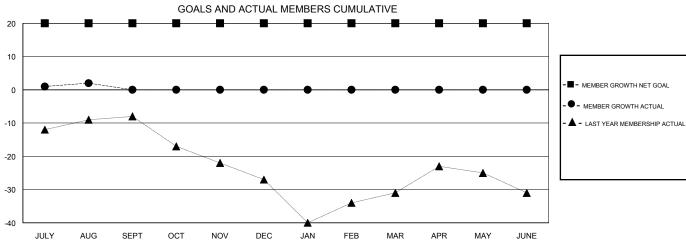
Results as of: 09/30/2018











DROPPED CLUBS: 0		14 CLUBS OF 55 ADDED 1 OR MORE NEW MEMBERS	GENDER DISTRIBUTION MALE 1,078 (72.94% FEMALE 400 (27.06%)	,
DROPPED MEMBERS			Women Percentage Fiscal Year Goal: 30%	
DECEASED	8	CLICK HERE FOR CUMULATIVE	TOTAL FAMILY UNIT MEMBERS	252
CLUB CANCELLED	0	MEMBERSHIP DATA		400
OTHER	22		FAMILY MEMBERS PAYING HALF DUES	128
TOTAL	30			